
HOW TO MAKE A PAPER FAN – STEP BY STEP

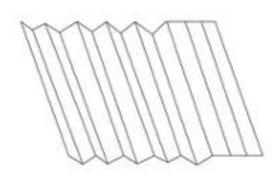


Step 1 – Get an A4 size paper.


Step 2 - Draw lines at regular intervals on the paper.



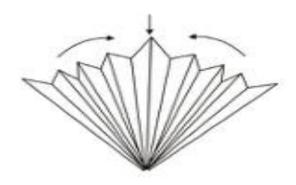
Step 3 – Fold along the drawn lines in zigzag form.



Step 4 – Bring the centre of the folded paper together.



Step 5 – Fold the two sides together.



Step 6 – Use a glue to join the two edges together.



Step 7 - Tie a ribbon to the bottom of the paper where it is folded.

